# thirty

# Ceilidh Soc Favourites

book one

#### About Ceilidh Soc Sessions

Welcome to the CeilidhSoc tunebook, which is also a quick guide to our weekly (during term time) folk music sessions.

CeilidhSoc's sessions are informal, friendly, and welcoming to all. We're run by and for students, but anyone can come along and join in. We play all kinds of folk music, and enjoy songs too. So what are our sessions like, and what wonders await you?

#### Can anyone play?

Yes! We'll gently encourage anyone to play and sing, and we'll do our best to play along with you. But it's also fine if you'd just like to sit and listen and soak up the atmosphere.

#### What styles of folk music do you play?

Although most of us play the folk music of the British Isles and Europe, we're open to all styles. Anything goes!

#### What if I'm new to folk music? Can I learn?

Everyone can learn. Though our sessions don't focus on formal teaching, we do help each other learn new tunes. We organise separate workshops for tune break-downs and slow practice (details on our website), and we provide PDF tune-books like this one, and links to other sources. We learn the most by listening to others and developing the ability to pick things up by ear. Folk music is more than just the notes. Like learning a language, it just needs time.

#### How should I work through the tunes in this book?

Any way you find fun! We always play some tunes from this book at sessions, so learning any of these would be a great start. We've grouped the tunes by page into those that flow well into each other, and we'll often play them in these groupings at the session. You could learn them like this, or singly, or mix them up. It also needs to be emphasised that folk music is more than just the notes. The notes here are stepping off points. Different musicians and communities phrase things a little differently. Be aware of this, and aim to be flexible when playing with others. You'll find varying performances of most of these tunes on YouTube. True of all music, but especially of folk: listen and learn from others as much as you can, and you'll find your own voice. This music belongs to us, and that includes **you** now **\text{\$\psi}** 

#### Where are the CeilidhSoc Sessions?

They're every Wednesday evening during term time, at The Doctor's Orders Pub, Glossop Road. They start at 8pm, and go on till around 10:30pm.

#### What musical instruments are OK?

Pretty much anything goes, from tin whistles to double-basses. Please don't bring amplification unless your instrument is super-quiet. Very loud instruments like the Great Highland Bagpipes are probably not a great idea. Percussion is cool, but bear in mind that we don't really need more than one or two people percussioning at any one time. All just common sense stuff, really.

#### Session Ettiquete

Here are some top tips to make sure everyone feels welcome, and to help us keep our sessions fun and friendly.

We all make mistakes. You don't have to be able to play anything perfectly, so take heart and give it your best shot! Often we find others know the tune and help us keep going. Much better to try and slip up than not share that awesome tune at all.

**Do feel free to record audio on your phone.** This is a great way to learn by ear at your own speed later.

**Don't play too fast.** This can kill the soul of a tune, as well as making it difficult for people to learn and feel welcome. Play with feeling, not fury!

Repeat tunes a decent number of times. It helps people pick it up, and it also allows for some variation and dynamics to happen, which is 80% of the fun!

**Share tune names.** Try to tell people the names of the tunes you've played if you know them.


**Tell people the key you're playing in.** This is super important. It helps people join in, and begin to learn by ear.

**Don't hog the floor.** If you're on a roll, and remembering lots of tunes, please avoid leading multiple tunes in a row. Make space for others too.


#### For more information:

www.ceilidhsoc.org


#### The Blackthorn Stick




#### Out on the Ocean



### Drummond Castle



# The Stool of Repentance



King of the Fairies



The Sportsmans Hornpipe




# Sí Beag Sí Mór



## Egan's Polka



#### Breeches Full of Stitches




#### Battered Hake



## Rakes of Kildare




# Morrison's Jig



## Seanamhac Tube Station






## Slängpolska från Vrigstad



## Slångpolska efter Byss-Calle



#### Eklundapolska #3



Lower notes in chords are optional double-stopping for fiddlers

# From Night Till Morn



#### Frank's




## Salmon Tails






### Flatworld



## New Princess Royal





### Schottish à Virmoux



#### Schottish Urbaine

